Thunder Scientific Corporation



Model 3900

"Two-Pressure Two-Temperature" Low Humidity Generator



Model 3900 Low Humidity Generator

FEATURES

- Traceable to NIST
- Two-Pressure Two-Temperature Principle
- Push Button (Keypad) Control
- Automated Control of User Setpoints
- Automatically Applies Enhancement Factors
- Computerized Internal Transducer Calibration
- RS-232C Serial Interface
- Only Nine Square Feet of Floor Space
- Timed/Formatted Output to Printer
- Battery Backed-up Real Time Clock
- Backlit Liquid Crystal Display

DESCRIPTION

The Model 3900 Low Humidity Generator is an extremely accurate means of producing known humidity values for calibrating and verifying humidity instrumentation. Based on the combined, NIST proven, fundamental "two-pressure" and "two-temperature" principles, this system will automatically supply a continuous humidified gas stream, within the frost/dew point range of -95.0°C to 10.0°C, for days or even weeks unattended.

Simply apply power to the system, and the **3900** will powerup ready to purge and/or generate. Humidity setpoint values are input by the operator from the front panel keypad and are limited only by the operational range of the **3900** humidity generator.

PRINCIPLE OF OPERATION

 \mathbf{T} he "two-pressure two-temperature" generation process involves saturating a continuous stream of air or nitrogen with water vapor at a known temperature and pressure. The saturated high pressure air then passes through an expansion valve where it expands to a lower pressure. The **3900** generates a particular humidity by first selecting a suitable saturation temperature, T_s. It then determines the saturation pressure, P_s, required to establish the correct saturation vapor pressure. The precision of the system is determined by the accuracy of the temperature and pressure measurements and on the constancy of them throughout. When setpoint



equilibration has been reached, the indication of saturation temperature, saturation pressure, test temperature, and test pressure may be used in the determination of all hygrometric parameters. Furthermore, because the humidity generated is based solely on the fundamental principles of temperature and pressure, no humidity sensing is used to measure or control the amount of water vapor produced by this system.

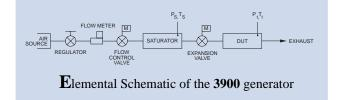
The **3900** operates using an on board multifunction CPU in conjunction with other peripheral cards to perform calculation and control functions. The embedded computer control system allows the **3900** to generate known humidity levels completely unattended with visual indications of system status displayed in real time on the Liquid Crystal Display.

SetPnt Actual CHNG SETP *FRST PTC 10.00 -10.02 SETP DEW PTC -11.25 NOW SETP PP Mw 1605. 1603. NOW %RH 10.39 10.36 NOW %ATUR 70.42 70.42 PRNT SATUR 70.00 14.70 PRNT TEST PSI 21.10 PSI FLOW SLM 0.00 10.96 OZ16/98 15:23:03 11521 STOP	C ontrol Display
---	-------------------------

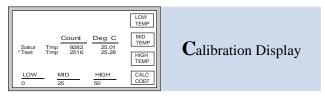
This frees the operating technician from the task of system monitoring and adjustment. A computer and/or printer may be connected via the bi-directional RS-232C interface ports allowing remote setpoint control and continuous system data retrieval. **Temperature Control:** Temperature setpoint control is attained by controlling the temperature of a circulating fluid medium that jackets the saturator of the generator. The saturation temperature is governed by the temperature of this medium, which is digitally controlled by the computer at any value between -80°C and 12°C through the use of PID (proportional-integral-derivative) algorithms.

Pressure and Flow Control: Pressure control and mass flow rate control are accomplished through computer actuation of electromechanical valve assemblies. Saturation pressure and mass flow are measured continuously and controlled using PID algorithms similar to those employed in temperature control.

Two-Pressure Two-Temperature Generator: Regulated compressed air or nitrogen is directed through the saturator, which is a fluid encapsulated heat exchanger containing several planes of pure ice or water. The saturator is maintained at the required saturation temperature and saturation pressure. As the gas thermally equilibrates, it becomes saturated with water vapor. The saturation temperature, T_s , and saturation pressure, P_s are measured at the point of final saturation. The saturation pressure is then reduced to test pressure, P_t , and the conditioned gas is admitted to the device under test (DUT) at the desired humidity conditions. The final pressure, P_t , and temperature, T_t , of the gas is measured within or just after the DUT. The DUT is then exhausted to atmosphere or to a back pressure regulator to achieve pressure control.



Calibration: Proper calibration of the temperature and pressure transducers ultimately determines the accuracy of the generator. This system employs an integral programmatic calibration scheme allowing the transducers to be calibrated while they are electrically connected to the humidity generator.



This approach helps eliminate systemic errors that might be induced by removing the transducers from the generator. All calibration is performed mathematically by the computer so manual adjustments are not needed. Coefficients for each transducer are calculated by the computer and stored in the system's nonvolatile memory until the next calibration is performed.



The main panel has easy access to the keypad, function keys, and test temperature and test pressure connectors.

APPLICATIONS

Virtually any humidity may be generated, for any length of time, within the operational limits of the generator. The output of the device under test may then be compared with the generator's printed data for analysis.

Chilled Mirror Hygrometers: Connect the generator output to your chilled mirror hygrometer and you can: verify mirror temperature measurement accuracy (calibration) when the hygrometer is in thermal equilibrium with its environment; perform operational checks of the heatpump and optical components, before and after mirror cleaning and balancing; determine whether the hygrometer is controlling the mirror deposit in the liquid phase or ice phase when operating at dew and frost points below 0°C; determine if the hygrometer is correctly calculating other humidity parameters; determine hygrometer repeatability, stability, and drift characteristics.

Humidity Sensors and Electrolytic Hygrometers: Connect the generator output to your Electrolytic Hygrometer, sampling system, special fixtures, or sensors and you can: determine humidity calibration accuracy and/or characterize humidity sensitivity by subjecting the humidity sensor to a variety of humidity levels; perform operational checks such as the sensing systems capability to correctly calculate and display other humidity parameters; determine repeatability, stability, hysteresis, and drift characteristics of various humidity sensing systems.

Environmental Testing: The **3900** can serve as a test bed for evaluation and R&D of humidity sensors, humidity sensing systems, and humidity sensitive products, e.g., polymers, composites, film, magnetic medium, pharmaceuticals, soil hydrology, consumables, electronics, optics, etc.

Model 3900 Low Humidity Generator

SPECIFICATIONS

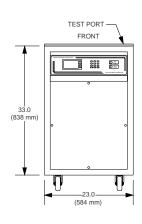
Frost Point Accuracy:±0.1°CFrost Point / Dew Point Range:-95 to +10°CFrost Point Resolution:0.01°CParts Per Million Range:0.05 to 12000 PPMvRelative Humidity Range:0.0002 to 50%Saturation Pressure Range:Ambient to 300 psiASaturation Pressure Range:±0.05Saturation Pressure Accuracy (10-50 psiA):±0.05Saturation Pressure Accuracy (50-300 psiA):±0.30Saturation Pressure Resolution (10-100 psiA):0.01Saturation Pressure Resolution (100-300 psiA):0.01Saturation Temperature Range:-80 to +15°CSaturation Temperature Range:-80 to +15°CSaturation Temperature Resolution:0.01°CSaturation Temperature Resolution:0.01°CSaturation Temperature Resolution:0.01°CSaturation Temperature Resolution:0.01°CSaturation Temperature Resolution:0.02 slpmGas Flow Rate Range:0.1 to 5 slpmGas Flow Rate Range:1/4 Inch Swagelok® Tube FittingPhysical Dimensions:23" x 30" x 37.5" (584 mm x 762 mm x 953 mm)			
Frost Point Resolution:0.01°CParts Per Million Range:0.05 to 12000 PPMvRelative Humidity Range:0.0002 to 50%Saturation Pressure Range:Ambient to 300 psiASaturation Pressure Accuracy (10-50 psiA):±0.05Saturation Pressure Accuracy (50-300 psiA):±0.05Saturation Pressure Resolution (10-100 psiA):0.01Saturation Pressure Resolution (10-300 psiA):0.01Saturation Temperature Range:-80 to +15°CSaturation Temperature Resolution:0.01°CSaturation Temperature Resolution:0.01°CSaturation Temperature Heating/Cooling Rate:0.1 to 5 slpmGas Flow Rate Range:0.1 to 5 slpmGas Pressure Rating (MAWP):350 psiGTest Port:1/4 Inch Swagelok® Tube Fitting	Frost Point Accuracy:	±0.1°C	
Parts Per Million Range:0.05 to 12000 PPMvRelative Humidity Range:0.0002 to 50%Saturation Pressure Range:Ambient to 300 psiASaturation Pressure Accuracy (10-50 psiA):±0.05Saturation Pressure Accuracy (50-300 psiA):±0.30Saturation Pressure Resolution (10-100 psiA):0.01Saturation Pressure Resolution (100-300 psiA):0.01Saturation Temperature Range:-80 to +15°CSaturation Temperature Range:0.01°CSaturation Temperature Resolution:0.01°CSaturation Temperature Heating/Cooling Rate:0.1 to 5 slpmGas Flow Rate Range:0.1 to 5 slpmGas Type:Air or NitrogenGas Pressure Rating (MAWP):350 psiGTest Port:1/4 Inch Swagelok® Tube Fitting	Frost Point / Dew Point Range:	$-95 \text{ to } +10^{\circ}\text{C}$	
Relative Humidity Range: 0.0002 to 50% Saturation Pressure Range: Ambient to 300 psiA Saturation Pressure Accuracy (10-50 psiA): ±0.05 Saturation Pressure Accuracy (50-300 psiA): ±0.30 Saturation Pressure Resolution (10-100 psiA): ±0.30 Saturation Pressure Resolution (100-300 psiA): 0.01 Saturation Temperature Range: -80 to +15°C Saturation Temperature Resolution: 0.01°C Saturation Temperature Resolution: 0.01°C Saturation Temperature Heating/Cooling Rate: 0.1 to 5 slpm Gas Flow Rate Range: 0.1 to 5 slpm Gas Flow Rate Resolution: 0.02 slpm Gas Pressure Rating (MAWP): 350 psiG Test Port: 1/4 Inch Swagelok® Tube Fitting	Frost Point Resolution:	0.01°C	
Saturation Pressure Range: Ambient to 300 psiA Saturation Pressure Accuracy (10-50 psiA): ±0.05 Saturation Pressure Accuracy (50-300 psiA): ±0.30 Saturation Pressure Resolution (10-100 psiA): 0.01 Saturation Temperature Range: -80 to +15°C Saturation Temperature Range: ±0.08°C Saturation Temperature Resolution: 0.01°C Saturation Temperature Resolution: 0.01°C Saturation Temperature Heating/Cooling Rate: 0.1 to 5 slpm Gas Flow Rate Range: 0.1 to 5 slpm Gas Type: Air or Nitrogen Gas Pressure Rating (MAWP): 350 psiG Test Port: 1/4 Inch Swagelok® Tube Fitting			
Saturation Pressure Accuracy (10-50 psiA): ±0.05 Saturation Pressure Accuracy (50-300 psiA): ±0.30 Saturation Pressure Resolution (10-100 psiA): 0.01 Saturation Pressure Resolution (100-300 psiA): 0.1 Saturation Temperature Range: -80 to +15°C Saturation Temperature Resolution: 0.01°C Saturation Temperature Resolution: 0.01°C Saturation Temperature Heating/Cooling Rate: 2 Minutes Per °C Average Gas Flow Rate Range: 0.1 to 5 slpm Gas Flow Rate Resolution: 0.02 slpm Gas Type: Air or Nitrogen Gas Pressure Rating (MAWP): 350 psiG Test Port: 1/4 Inch Swagelok® Tube Fitting	Relative Humidity Range:	0.0002 to 50%	
Saturation Pressure Accuracy (50-300 psiA): ±0.30 Saturation Pressure Resolution (10-100 psiA): 0.01 Saturation Pressure Resolution (100-300 psiA): 0.1 Saturation Temperature Range: -80 to +15°C Saturation Temperature Resolution: 0.01°C Saturation Temperature Resolution: 0.01°C Saturation Temperature Heating/Cooling Rate: 2 Minutes Per °C Average Gas Flow Rate Range: 0.1 to 5 slpm Gas Flow Rate Resolution: 0.02 slpm Gas Pressure Rating (MAWP): 350 psiG Test Port: 1/4 Inch Swagelok® Tube Fitting			
Saturation Pressure Resolution (10-100 psiA): 0.01 Saturation Pressure Resolution (100-300 psiA): 0.1 Saturation Temperature Range: -80 to +15°C Saturation Temperature Accuracy: ±0.08°C Saturation Temperature Resolution: 0.01°C Saturation Temperature Heating/Cooling Rate: 0.1 to 5 slpm Gas Flow Rate Range: 0.1 to 5 slpm Gas Flow Rate Resolution: 0.02 slpm Gas Pressure Rating (MAWP): 350 psiG Test Port: 1/4 Inch Swagelok® Tube Fitting	Saturation Pressure Accuracy (10-50 psiA):	±0.05	
Saturation Pressure Resolution (100-300 psiA): 0.1 Saturation Temperature Range: -80 to +15°C Saturation Temperature Accuracy: ±0.08°C Saturation Temperature Resolution: 0.01°C Saturation Temperature Heating/Cooling Rate: 0.01°C Saturation Temperature Heating/Cooling Rate: 0.1 to 5 slpm Gas Flow Rate Range: 0.1 to 5 slpm Gas Flow Rate Resolution: 0.02 slpm Gas Type: Air or Nitrogen Gas Pressure Rating (MAWP): 350 psiG Test Port: 1/4 Inch Swagelok® Tube Fitting	Saturation Pressure Accuracy (50-300 psiA):	±0.30	
Saturation Temperature Range: -80 to +15°C Saturation Temperature Accuracy: ±0.08°C Saturation Temperature Resolution: 0.01°C Saturation Temperature Heating/Cooling Rate: 2 Minutes Per °C Average Gas Flow Rate Range: 0.1 to 5 slpm Gas Flow Rate Resolution: 0.02 slpm Gas Type: Air or Nitrogen Gas Pressure Rating (MAWP): 350 psiG Test Port: 1/4 Inch Swagelok® Tube Fitting	Saturation Pressure Resolution (10-100 psiA):		
Saturation Temperature Accuracy: ±0.08°C Saturation Temperature Resolution: 0.01°C Saturation Temperature Heating/Cooling Rate: 2 Minutes Per °C Average Gas Flow Rate Range: 0.1 to 5 slpm Gas Flow Rate Resolution: 0.02 slpm Gas Type: Air or Nitrogen Gas Pressure Rating (MAWP): 350 psiG Test Port: 1/4 Inch Swagelok® Tube Fitting	Saturation Pressure Resolution (100-300 psiA):	0.1	
Saturation Temperature Resolution: 0.01°C Saturation Temperature Heating/Cooling Rate: 2 Minutes Per °C Average Gas Flow Rate Range: 0.1 to 5 slpm Gas Flow Rate Resolution: 0.02 slpm Gas Type: Air or Nitrogen Gas Pressure Rating (MAWP): 350 psiG Test Port: 1/4 Inch Swagelok® Tube Fitting			
Saturation Temperature Heating/Cooling Rate: 2 Minutes Per °C Average Gas Flow Rate Range: 0.1 to 5 slpm Gas Flow Rate Resolution: 0.02 slpm Gas Type: Air or Nitrogen Gas Pressure Rating (MAWP): 350 psiG Test Port: 1/4 Inch Swagelok® Tube Fitting	Saturation Temperature Accuracy:	±0.08°C	
Gas Flow Rate Range: 0.1 to 5 slpm Gas Flow Rate Resolution: 0.02 slpm Gas Type: Air or Nitrogen Gas Pressure Rating (MAWP): 350 psiG Test Port: 1/4 Inch Swagelok® Tube Fitting	Saturation Temperature Resolution:		
Gas Flow Rate Resolution: 0.02 slpm Gas Type: Air or Nitrogen Gas Pressure Rating (MAWP): 350 psiG Test Port: 1/4 Inch Swagelok® Tube Fitting			
Gas Type: Air or Nitrogen Gas Pressure Rating (MAWP): 350 psiG Test Port: 1/4 Inch Swagelok® Tube Fitting	Gas Flow Rate Range:	0.1 to 5 slpm	
Gas Pressure Rating (MAWP):	Gas Flow Rate Resolution:	0.02 slpm	
Test Port: 1/4 Inch Swagelok® Tube Fitting	Gas Type:	Air or Nitrogen	
Test Port: 1/4 Inch Swagelok® Tube Fitting	Gas Pressure Rating (MAWP):		
Physical Dimensions:			


UTILITIES

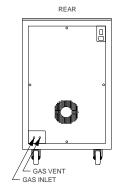
Electrical Power:	200/240 V~, 10 A, 50/60 Hz
Gas Supply (External):	350 psiG, 5 l/m, with ambient
	pressure frost point <-80°C
Floor Space:	

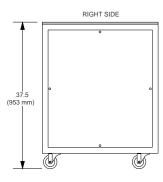
ENVIRONMENTAL

Operating Temperature:	
Storage Temperature:	0 to 50°C
Humidity:	5 to 95% Non-condensing









For More Information or to Place an Order Contact:

Thunder Scientific

623 Wyoming S.E. • Albuquerque, New Mexico 87123-3198 Ordering: 800.872.7728 • Tel: 505.265.8701 • FAX: 505.266.6203 www.thunderscientific.com



CE